



OWNER'S MANUAL ADDENDUM U/R

SEGA ENTERPRISES, USA

Warranty

Your new SEGA product is covered for a period of 90 Days from the date of shipment. This certifies that the Printed Circuit Boards, Power Supplies and Monitor are to be free of defects in workmanship or materials under normal operating conditions. This also certifies that all Interactive Control Assemblies are to be free from defects in workmanship and materials under normal operating conditions. No other product in this machine is hereby covered.

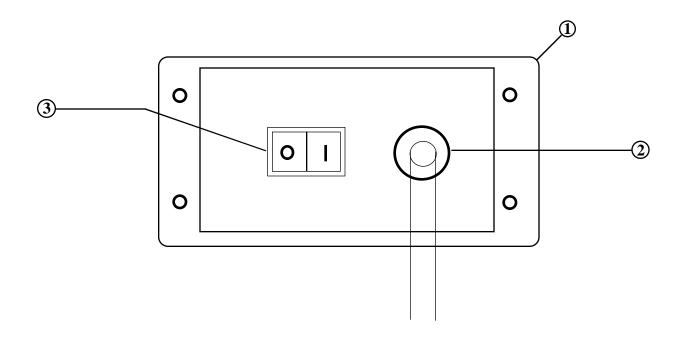
Sellers sole liability in thew event a warranted part described above fails shall be, at it's option, to replace or repair the defective part during the warranty period. For Warranty claims, contact your SEGA distributer.

Should the Seller determine, by inspection that the product was caused by Accident, Misuse, Neglect, Alteration, Improper Repair, Installation or Testing, the warranty offered will be null and void.

Under no circumstances is the Seller responsible for any loss of profits, loss of use, or other damages.

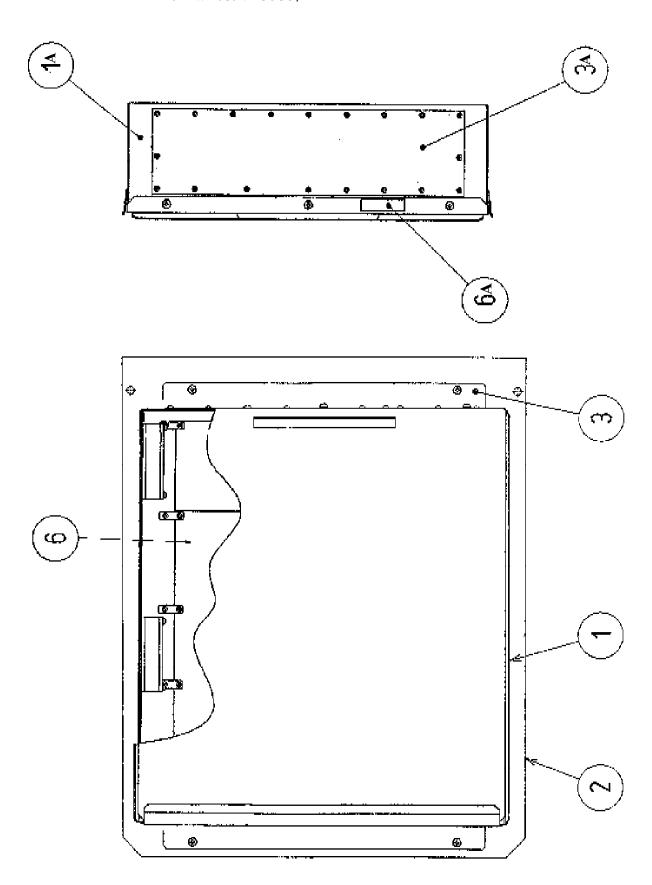
This shall be the exclusive written Warranty of the original purchaser expressed in lieu of all other warranties expressed or implied. Under no circumstance shall it extend beyond the period of time listed above.

4 AC UNIT (JPT1-1020



ITEM NO.	PART NO.	DESCRIPTION		
1	N/A	AC BRKT		
2	N/A	LINE STRAIN RELIEF		
3	5091-5234	MAIN ROCKER SW 25A		

(4) ASSY MAIN BD (JPT-4000) ASSY SHIELD CASE (JPT-0100)



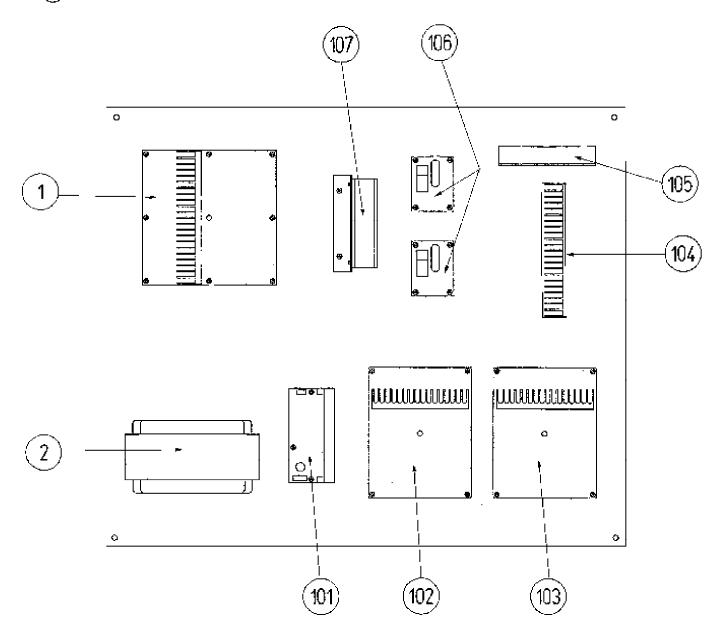
(14) ASSY MAIN BD (JPT-4000) ASSY SHIELD CASE (JPT-0100)

ITEM NO. PART NO.		DESCRIPTION			
	27/4				
1a	N/A	SHIELD CASE MODEL 3			
3a	N/A	FILTER BD MODEL 3 JPT			
6a N/A		STICKER 833-13171			
1	N/A	ASSY SHIELD CASE			
2	N/A	MAIN BD BASE			
3	N/A	SHIELD CASE BRKT			
6 N/A		GAME BD JPT			

THESE PARTS ARE NOT AVAILABLE SEPERATELY INSTEAD THEY ARE SOLD AS A COMPLETE UNIT.

ALL JPT-4000 ASSY MAIN BD

(6) ASSY PWR SPLY (JPT1-4100)



PART NO.	DESCRIPTION
838-13142	BASS AMP 50Wx2
999-0677	AUDIO XFMR 12.8V 6Ax2 23V 9.6Ax2
838-11651-91	LOWPASS AMP
838-11650-01	EQ.PWR AMP JPT A
838-11650-28	EQ. PWR AMP JPT B
LOCAL PURCHASE	FUSES; EQ AMP FUSES, PTV FUSE, MAIN FUSE
	4A slo, 5A slox2, 8A slo
N/A	GND BRCKT
838-11855	SSR CONN BD
260-0011-02	AXIAL FLOW FAN AC 120V 50-60HZ
	838-13142 999-0677 838-11651-91 838-11650-01 838-11650-28 LOCAL PURCHASE N/A 838-11855

WINE: When assembling (3), bend the Actuator as shown in the Belail FIG. and adjust the Actuator so as to allow the Trigger of © in turn the Microswitch CN-OFF correctly.

ITEM NO.	PART NO.	DESCRIPTION
1	JPT-2030	SENSOR UNIT
2	COP-2005	STOPPER PIN
3	125-5124	TORSION SPRING
4	253-5404-02	COVER LEFT RED
5	253-5405-02	COVER RIGHT RED
6	253-5406-02	TRIGGER RED
7	999-0675	PROTECT TUBE W/WIRE; COUPLING; WASHER
101	280-5124-03	NYLON CLAMP NK03
102	509-5080	SW MICRO TYPE
201	000-P00308-0B	M SCR PH BLK M3 X8
202	012-P00308	TAP SCR#2 PH 3 X8
203	FAS-000015	M SCR PH BLK M3X8
204	FAS-500006	CAP NUT TYPE 3 BLK M3
205	060-F00300	FLT WSHR M3

MID: When assembling (3), bend the Actuator as shown in the Detail FIR. and adjust the Actuator so as to allow the Trigger of (3) to turn the Microswitch UN-UFF correctly.

ITEM NO.	PART NO.	DESCRIPTION
1	JPT-2030	SENSOR UNIT
2	COP-2005	STOPPER PIN
3	125-5124	TORSION SPRING
4	253-5404-01	COVER LEFT BLUE
5	253-5405-01	COVER RIGHT BLUE
6	253-5406-01	TRIGGER BLUE
7	999-0675	PROTECT TUBE W/WIRE; COUPLING; WASHER
101	280-5124-03	NYLON CLAMP NK03
102	509-5080	SW MICRO TYPE
201	000-P00308-0B	M SCR PH BLK M3 X8
202	012-P00308	TAP SCR#2 PH 3 X8
203	FAS-000015	M SCR PH BLK M3X8
204	FAS-500006	CAP NUT TYPE 3 BLK M3
205	060-F00300	FLT WSHR M3

OPTIONAL DOLLAR BILL ACCEPTOR

- THE COIN DOOR ASSEMBLY USED ON LOST WORLD U/R COMES EQUIPPED TO ACCEPT A DOLLAR BILL ACCEPTOR. ALL NEEDED WIRING CONNECTIONS ARE CONVIENENTLY LOCATED INSIDE THE GAME FOR THIS APPLICATION.
- THE COIN DOOR CAN ACCCOMMODATE THE FOLLOWING VALIDATORS:

HOLE POSITION#1 Mars 2000 series

(FORWARD-MOST POSITION)

HOLE POSITION#2 Mars 2000 series

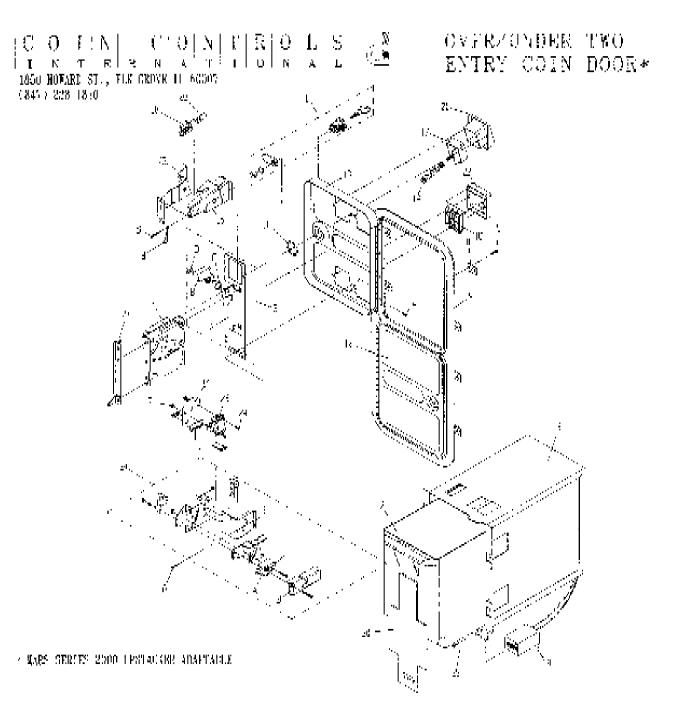
DBV45 (JCM)

HOLE POSITION #3 CURRENTLY NOT USED

HOLE POSITION #4 DSIO1*

*The back flange on the chute can be removed for hold position #4. If the flange is not removed, it may interfere with the back of the cabinent.

The frame and cashbox enclosure on this coindoor has been modified to accommodate a Mars 2000 series upstacker. A 2000 series stacker can be added by simply removing the top two entry door and replacing it with a one entry door with a cut-out for a stacker. This one entry door can be ordered through Coin Controls or one of Coin Controls autherized distributors. The part number is 91-4000-01. The Mars stacker can be obtained through an autherized Mars distibutor.



PaST ≅	DESCRUPTURA	1981	FART 3	DRSCRIPTION	(2081	PART 7	DRSCRIPTION	1938.
[1](-4050-7)	REPORTERED	1.50	151 9100 16	BRUNUT TIAP NYTON BIAIR	1.70	28 . 28 1011 36	.20 0. 07/3k	4.91
12 (110) (11)	9.7 W 1.26	93.40	171 90-1113-11	MAKKAMENDA KOTAN Rac	3.75	(3511005 -3 0	HICY OU WATER	6.53
31 X-117-30	PLASTIC CASESOT	7.49	151 2.51117-00	(Meh-borrake	[.40	20) 20-1202-01	ESTER & LOCIDIO, POSSE	25
3: 2(-1)66-0	\$50D04KE 12500	37.90	191 9 113, 30	ONE DISTRICT SARROY	CK.	81 - 22 1400 OC	DECEMBER HAS	7.00
	II NOE SIGNO	.Ai	301 9:-1118-10	AY DAMIN NEGRE KASE	úlü	SER LUMIDED NO	\$41" (UXIDENIO	700
5; 0(±3000±0	CLAD SCEPT	.25	211 96-111 46	PICTON PISEL III.ASS	2.70			
40 SE 1615 M	313KB (1898) 7712B	. ¥i	23 F. 91-1312-16	AZIZOT BERBU DUNUK	2.70			
7) Surfauerio	MEN 32P 300	8	20 11-2:25-0	25 Locadia (1011, estimble	12.45	!		
20 - 20 - 1202-00	EKYDEOR	.%:	@) 91 0at6 16	EUCZSYTYCE ASSMICA	[6. 1]]			
Ale ST INDUSTRI	I K4RR	00-01	Symiler)[fel6	ALLEGORALICE SITTAL	6.40			
[8] (5] H006-60	CLAMP	.43	JI 1316 I	40091840302 DITUE	ė. I II			
16 (- 31 (547 00	1000Hz (J. CAJ. 190k	right in Variable	#1-1110-14	40030871003 R X D	0.40			
19 + 41 -09 5-18	FLEOR ATOM TOOR	8.45	9400 BH (125-00)	NOCHSALITY OF PLANT IS SHATK	.75			
111 91 0M4-16	S NY TRA DIPPER BOOK	50040	3r) 9c:1936:11	OCTA THIRD TWO RIDG	1.80			
111 29:30%:009	LUCZ 037 185 // YTT	4 (1)	261 - 92- 902-903		1.66			
151 91-1006-107	RASIDALA TRANSITA	5.40	27 (82 (K2 (B)	1640-3642 REW 053	1.90	1		

PARTS LIST NOTE:

When ordering these parts please use these part numbers as replacement.

CASTERS/LEG LEVELERS

CASTER 2 1/2": 999-0169

LEG ADJUSTER BOLT 1/2x13x3: 999-0167

See diagram below for reference.

CASH BOX

CASH BOX: BOX-CASH

