エキサイティング サッカー

EXCITING SOCIES.M.

INSTRUCTION MANUAL

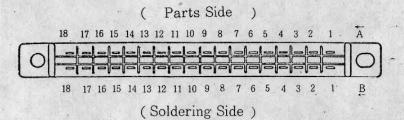
1. OPERATIONS

O 8 Direction Control Lever To move players.

O Red Button PASS

O Blue Button SHOOT

2. CONNECTOR



	Parts Side		Soldering Side								
1 A	GND	1 B	GND								
2 A	GND	2 B	GND								
3 A.		3 B									
. 4 A	SOUND OUT	4 B									
5 A	+12V	5 B	+12V								
6 A	2 P DOWN	6 B	2 P U P								
· 7 A·	2 P RIGHT	7 B	2 P LEFT								
8 A	1 P RIGHT	8 B	1 P LEFT								
9 A	+ 5 V	9 B	+ 5 V								
10 A	2 P SHOOT	10 B	1 P U P								
11 A	2 P PASS	11 B	1 P PASS								
12 A	2 P SELECT	12 B	1 P SHOOT								
13 A	1P SELECT	13 B	COIN 1								
14 A		14 B	1 P DOWN								
15 A		15 B	RED								
16 A	BLUE	16 B									
17 A	GREEN	17 B									
18 A	SYNC	18 B	COIN 2								

NOTE: 3B & 4B Terminals are GND. If the sound does not come out, connect with GND (1A,1B,2A,2B)

3. POWER SUPPLY CAPACITY

+ 5 V	± 5 %	4.0 A
+ 12 V	± 10 %	1.0 A

4. MONITOR

(1) Color Signal

R • G • B Separate

0~+5V

Linear Amp. System

(2) Synchronous Signal

Composite

0 0 ~ 1 V

 $1 + 3 V \sim + 5 V$

5. P. C. BOARD

1. CPU board

 $230 \times 310 \text{ mm}$

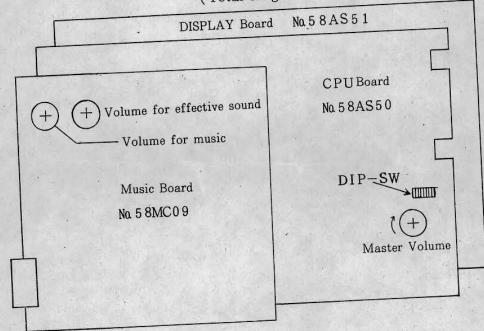
2. DISPLAY board

 $230 \times 310 \text{ mm}$

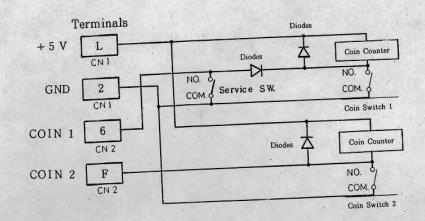
3. VOICE board

 $230 \times 195 \, \text{mm}$

(Total Height: 70 mm)



6. CONNECTION EXAMPLE FOR COIN SWITCH



OPERATIONS

SOCCES...

				TIME			difficulty	Came	Como	Tisch - TA	1-	Idil - Parts	DEIVIC COOL			COIN 1 SELECT							DIP S
		2 Minutes	6 Minutes	200	4 Minutes	3 Minutes	pasy.	5000	Hard	TABLE		GHT	No		Yes	1 3	1 2	2 1	I COIN II DIA	1 COIN I PLAY OFF			DIP SWITCH SETTINGS
														The state of the s		ON	OFF	ON		OFF	1		ETT
	F V .		-		##					-						ON	ON	OFT	200	OFF	2		- NG
			1										OFF	055	ON						ω		S.
(§1)											OFF	ON	2			1 7 3 3 3		-	-	*	. 4	DIP SWITCH	
ALP		-						OFF	1 2	NO											51	VITCH	10007
HA DE			ON	OFF	1	ON.	OFF								0.7						σ		C
NSHI (-		ON ON	ON		OFF	OFF														1	1	- FPE
ALPHA DENSHI CO., LTD	0.7	OFF																12			0	0	

ALPHA DENSHI CO., LTD.